Preliminary Technical Information Sheet



TOPBiHiKu6

N-type Bifacial TOPCon Technology 480 W ~ 505 W CS6.1-60TB-480|485|490|495|500|505

MORE POWER



Module power up to 505 W Module efficiency up to 22.3 %

Up to 85% Power Bifaciality, more power from the back side

Excellent anti-LeTID & anti-PID performance. Low power degradation, high energy yield

Lower temperature coefficient (Pmax): -0.29%/°C, increases energy yield in hot climate


Lower LCOE & system cost

MORE RELIABLE



Minimizes micro-crack impacts

Heavy snow load up to 5400 Pa, wind load up to 2400 Pa*





Enhanced Product Warranty on Materials and Workmanship*



Linear Power Performance Warranty*

1st year power degradation no more than 1% Subsequent annual power degradation no more than 0.4%

*According to the applicable Canadian Solar Limited Warranty Statement.

MANAGEMENT SYSTEM CERTIFICATES*

ISO 9001:2015 / Quality management system ISO 14001:2015 / Standards for environmental management system ISO 45001: 2018 / International standards for occupational health & safety IEC62941: 2019 / Photovoltaic module manufacturing quality system

PRODUCT CERTIFICATES*

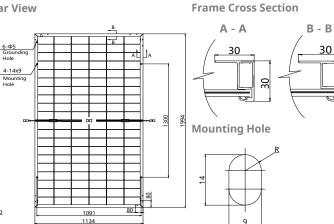
* The specific certificates applicable to different module types and markets will vary, and therefore not all of the certifications listed herein will simultaneously apply to the products you order or use. Please contact your local Canadian Solar sales representative to confirm the specific certificates available for your Product and applicable in the regions in which the products will be used.

CSI Solar Co., Ltd. is committed to providing high quality solar photovoltaic modules, solar energy and battery storage solutions to customers. The company was recognized as the No. 1 module supplier for quality and performance/price ratio in the IHS Module Customer Insight Survey. Over the past 22 years, it has successfully delivered around 100 GW of premium-quality solar modules across the world.

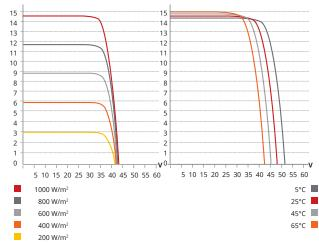
* For detailed information, please refer to the Installation Manual.

ENGINEERING DRAWING (mm)

Rear View



CS6.1-60TB-500 / I-V CURVES Α



ELECTRICAL DATA | STC*

		Nominal Max. Power (Pmax)	Opt. Operating Voltage (Vmp)	Opt. Operating Current (Imp)	Open Circuit Voltage (Voc)	Short Circuit Current (Isc)	Module Efficiency
CS6.1-60TB-480		480 W	34.8 V	13.80 A	42.8 V	14.24 A	21.2%
Bifacial Gain**	5%	504 W	34.8 V	14.49 A	42.8 V	14.95 A	22.3%
	10%	528 W	34.8 V	15.18 A	42.8 V	15.66 A	23.4%
	20%	576 W	34.8 V	16.56 A	42.8 V	17.09 A	25.5%
CS6.1-60TB	-485	485 W	35.0 V	13.86 A	43.0 V	14.31 A	21.4%
Bifacial Gain**	5%	509 W	35.0 V	14.55 A	43.0 V	15.03 A	22.5%
	10%	534 W	35.0 V	15.25 A	43.0 V	15.74 A	23.6%
	20%	582 W	35.0 V	16.63 A	43.0 V	17.17 A	25.7%
CS6.1-60TB	-490	490 W	35.2 V	13.93 A	43.2 V	14.38 A	21.7%
	5%	515 W	35.2 V	14.63 A	43.2 V	15.10 A	22.8%
Bifacial Gain**	10%	539 W	35.2 V	15.32 A	43.2 V	15.82 A	23.8%
	20%	588 W	35.2 V	16.72 A	43.2 V	17.26 A	26.0%
CS6.1-60TB-495		495 W	35.4 V	13.99 A	43.4 V	14.45 A	21.9%
	5%	520 W	35.4 V	14.69 A	43.4 V	15.17 A	23.0%
Bifacial Gain**	10%	545 W	35.4 V	15.39 A	43.4 V	15.90 A	24.1%
	20%	594 W	35.4 V	16.79 A	43.4 V	17.34 A	26.3%
CS6.1-60TB-500		500 W	35.6 V	14.06 A	43.6 V	14.52 A	22.1%
Bifacial Gain**	5%	525 W	35.6 V	14.76 A	43.6 V	15.25 A	23.2%
	10%	550 W	35.6 V	15.47 A	43.6 V	15.97 A	24.3%
	20%	600 W	35.6 V	16.87 A	43.6 V	17.42 A	26.5%
CS6.1-60TB-505		505 W	35.8 V	14.11 A	43.8 V	14.60 A	22.3%
Bifacial Gain**	5%	530 W	35.8 V	14.82 A	43.8 V	15.33 A	23.4%
	10%	556 W	35.8 V	15.52 A	43.8 V	16.06 A	24.6%
	20%	606 W	35.8 V	16.93 A	43.8 V	17.52 A	26.8%

* Under Standard Test Conditions (STC) of irradiance of 1000 W/m², spectrum AM 1.5 and cell temperature of 25°C.

** Bifacial Gain: The additional gain from the back side compared to the power of the front side at the standard test condition. It depends on mounting (structure, height, tilt angle etc.) and albedo of the ground.

ELECTRICAL DATA

Operating Temperature	-40°C ~ +85°C
Max. System Voltage	1500 V (IEC/UL) or 1000 V (IEC/UL)
Module Fire Performance	TYPE 29 (UL 61730)
	or CLASS C (IEC61730)
Max. Series Fuse Rating	30 A
Application Classification	Class A
Power Tolerance	0 ~ + 10 W
Power Bifaciality*	80 %
* Power Bifaciality = Pmax _{rear} / Pm	ax _{front} , both Pmax _{rear} and Pmax _{front} are tested under STC, Bifaciality

Tolerance: ± 5 %

Nominal Opt. Opt. Short Open Max. **Operating Operating** Circuit Circuit Voltage Voltage Current Power Ċurrent (Pmax) (Isc) (Vmp) (Imp) (Voc) 40.5 V 11.48 A CS6.1-60TB-480 363 W 32.9 V 11.03 A CS6.1-60TB-485 367 W 40.7 V 11.54 A 33.1 V 11.08 A CS6.1-60TB-490 371 W 33.3 V 11.13 A 40.9 V 11.60 A CS6.1-60TB-495 374 W 33.5 V 11.18 A 41.1 V 11.65 A CS6.1-60TB-500 378 W 33.7 V 11.23 A 41.3 V 11.71 A CS6.1-60TB-505 382 W 33.8 V 11.28 A 41.5 V 11.77 A * Under Nominal Module Operating Temperature (NMOT), irradiance of 800 W/m² spectrum AM 1.5, ambient temperature 20°C, wind speed 1 m/s.

MECHANICAL DATA

ELECTRICAL DATA | NMOT*

Specification	Data		
Cell Type	TOPCon cells		
Cell Arrangement	120 [2 x (10 x 6)]		
Dimensions	1994 × 1134 × 30 mm (78.5 × 44.6 × 1.18 in)		
Weight	29.0 kg (63.9 lbs)		
Front Glass	2.0 mm heat strengthened glass with anti- reflective coating		
Back Glass	2.0 mm heat strengthened glass		
Frame	Anodized aluminium alloy		
J-Box	IP68, 3 bypass diodes		
Cable	4.0 mm² (IEC), 12 AWG (UL)		
Cable Length (Inclu- ding Connector)	350 mm (13.8 in) (+) / 250 mm (9.8 in) (-) or customized length*		
Connector	T6 or MC4-EVO2 or MC4-EVO2A		
Per Pallet	35 pieces		
Per Container (40' HQ) 770 pieces		
A 6 1 4 1 1 1 6 4			

* For detailed information, please contact your local Canadian Solar sales and technical representatives.

TEMPERATURE CHARACTERISTICS

Specification	Data
Temperature Coefficient (Pmax)	-0.29 % / °C
Temperature Coefficient (Voc)	-0.25 % / °C
Temperature Coefficient (Isc)	0.05 % / °C
Nominal Module Operating Temperature	41 ± 3°C

PARTNER SECTION

* The specifications and key features contained in this datasheet may deviate slightly from our actual products due to the on-going innovation and product enhancement. CSI Solar Co., Ltd. reserves the right to make necessary adjustment to the information described herein at any time without further notice.

Please be kindly advised that PV modules should be handled and installed by qualified people who have professional skills and please carefully read the safety and installation instructions before using our PV modules.

CSI Solar Co., Ltd. 199 Lushan Road, SND, Suzhou, Jiangsu, China, 215129, www.csisolar.com, support@csisolar.com

July 2023. All rights reserved, PV Module Product Datasheet V1.2_EN